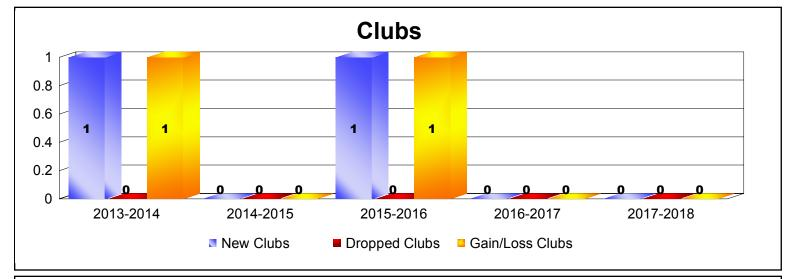
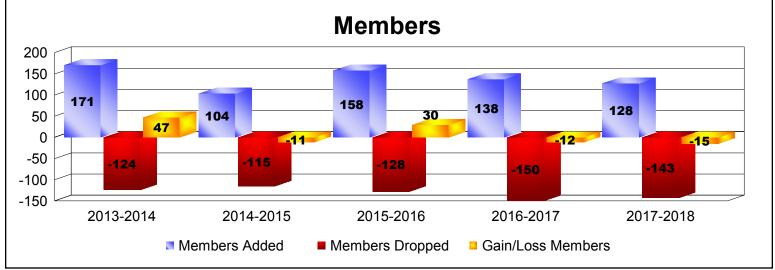
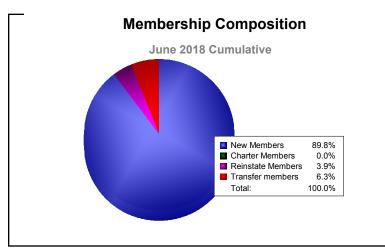
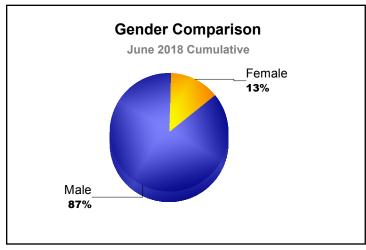
District 111SM As of June 2018 Cumulative

Year	New Clubs	Dropped Clubs	Gain/ Loss Clubs	New Members	Charter Members	Reinstate Members	Transfer Members	Total Member Added	Total Members Dropped	Gain/ Loss Members
2013-2014	1	0	1	130	27	1	13	171	-124	47
2014-2015	0	0	0	98	0	0	6	104	-115	-11
2015-2016	1	0	1	124	22	2	10	158	-128	30
2016-2017	0	0	0	115	1	2	20	138	-150	-12
2017-2018	0	0	0	115	0	5	8	128	-143	-15
Average	0	0	0	116	10	2	11	140	-132	8









MBR0065 Page 1 of 1 8/27/2018 9:22:38AM